Perseus ENDOTHELIAL MICROSCOPE

Endothelial microscopy is essential in the diagnosis of many corneal dystrophies, degenerative diseases and in the pre and post operative assessment of cataract surgery and corneal transplants. Perseus is a fully automated non-contact instrument, providing analysis of the corneal endothelium: the device quickly produces high-definition, quality, well-contrasted images.

Cell density, Pleomorphism and Poimegatism values, as well as pachymetric data are calculated automatically. If it is necessary to make evaluations on the peripheral areas of the cornea, Perseus is equipped with a set of fixation targets allowing these measurments to be taken.




NON-INVASIVE EXAMINATION OF THE ENDOTHELIAL LAYER

The measurement displays a colour coded map of the endothelial layer along with a set of indices based on the shape and size of the cells.



QUICK ACQUISITION OF IMAGES

The digital CCD camera enables Perseus to automaticlly track and focus the patients eye, taking high quality images. Simply touch the LCD screen and Perseus will do the rest.








APPLICATION SOFTWARE

Perseus can be connected to the Phoenix patient management software platform, allowing patient data to be saved for future review and analysis.


MOSAIC


Multiple images can be viewed on one screen. 1 central and 6 peripheral.



COMPARISON FUNCTION


This allows the comparison of patient images so that disease progression can be monitored.





MANUAL EDITING

Manual editing of the data is possible. A single acquisition will automatically measure and count up to 400 cells.





Perseus ENDOTHELIAL MICROSCOPE

TECHNICAL DATA

Non-Contact, Fully automated
0.54 mm x 0.27mm
camera
LED
180X
from 400 μ mm to 750 μ mm step 10 μ mm increments
internal LED
Touch screen 10.4"
437 x 328 x 448mm
15 kg
90-240V, 50-60Hz, 100VA

The specifications and the images are not contractually binding and can be modified without notice. Windows® is a Microsoft Corporation trade mark.



CO128 | Rev. 00 del 01/2018

YOUR PROFESSIONAL PARTNER SINCE 1967









Via degli Stagnacci 12/E 50018 - Scandicci - FI - Italy tel +39 055 72219 | fax +39 055 7215557 email. cso@csoitalia.it | web. www.csoitalia.it

ΕN



